

### Market Movement from 12th Dec 2022 to 17th Dec 2022.

- NY March traded in narrow range from 79 to 82.50 cents this week.
  Despite disappointing US export sales NY March closed with gain of 97 points W/W.
- Due to huge cancelation of 48,000 bales net sales remained just 19,900 bales only and total shipment was 1,45,900. Total US export commitments just below 89 lakh bales out of that 35.62 lakh bales already shipped.
- Indian arrivals increasing now. With slow demand Indian rate looks under pressure. Shankar-6 rate got below to Rs. 64,500 per candy.
- Mills are very slow in purchase due to slow yarn demand.
- Indian basis slightly narrowed with down fall in Indian cotton and stable NY futures.
- Central India is now main source of arrival. Hope for the better arrival in next week.



### Global

### **US Weekly Export Sales**

• Net UPLAND sales of 18,600 RB for 2022-2023 primarily for South (17,900 Korea RB, including decreases of 100 RB), China (10,900 RB, including 6,600 RB switched from Vietnam), Mexico (4,600 RB, including 4,400 RB switched from Vietnam), Thailand (3,500 RB, including decreases of 7,900 RB), and Pakistan (3,000 RB, including decreases of 8,800 RB), were offset by reductions primarily for Turkey (14,200 RB) and Vietnam (11,000 RB).

<b>US Export Sales</b>	08-Dec-2022			
Marketing Year 2022-23				
Upland Gross Sales	66,100			
Cancellation	47,500			
Net Upland Sales	18,600			
PIMA Gross Sales	2,200			
Cancellation	900			
Net PIMA Sales	1,300			
Total Gross Sales	68,300			
Total Cancellation	48,400			
Total Net Sales	19,900			
Shipme	ents			
UPLAND	1,41,900			
PIMA	3,800			
Total Shipment	1,45,700			
Marketing Ye	ar 2023-24			
Net Upland Sales	28,200			
Net PIMA Sales	0			
Total Net Sales	28,200			
All Figures in US	Running Bale			

- Net UPLAND sales of 28,200 RB for 2023-2024 were reported for Turkey (23,800 RB) and Pakistan (4,400 RB).
- UPLAND Exports of 1,41,900 RB were primarily to China (60,000 RB), Pakistan (25,400 RB), Mexico (22,700 RB), Turkey (5,200 RB), and Indonesia (4,500 RB).
- Net sales of PIMA totaling 1,300 RB primarily for Bangladesh (700 RB), China (500 RB), Taiwan (400 RB), and Vietnam (400 RB), were offset by reductions for Peru (900 RB).
- PIMA Exports of 3,800 RB were primarily to India (3,100 RB), Vietnam (400 RB), China (100 RB), Bangladesh (100 RB), and Japan (100 RB).



Gujarat Spot Rate Weekly Changes							
Variety	Staple	Mic.	10-12-2022	17-12-2022	Change	Change (in Per.)	
Tuniot,	Length				w/w	W/W	
Shankar 6	29mm	3.8	66,600	64,450	-2,150	-3.34%	
V-797	V-797 13% Trash		55,250	54,400	-850	-1.56%	
MCX Spot Rat	MCX Spot Rate			31,350	-590	-1.88%	
USD-INR Exchange 82.27 82.87 0.60 0.72%						0.72%	

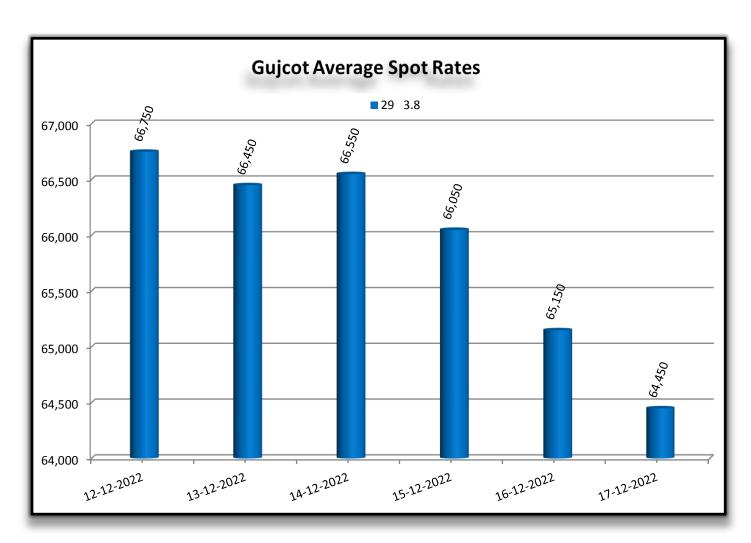
Average Rate of Last week							
Maviete.	6. 1	Mic.	Price Range		Average Of C Davis		
Variety	Staple Length		Low	High	Average Of 6 Days		
Shankar 6	29	3.8	64,450	66,750	65,900		
Shankar 6	28.5	3.7	No Quote	No Quote	No Quote		
Shankar 6	28	3.6	No Quote	No Quote	No Quote		
Shankar 6	27	3.2	No Quote	No Quote	No Quote		
Shankar 6	26	3.0	No Quote	No Quote	No Quote		
V-797	<b>V-797</b> 13% Trash		54,400	55,250	54,883		
MO	MCX Spot Rate			32,130	31,743		
USD	USD Exchange Rate			82.87	82.72		

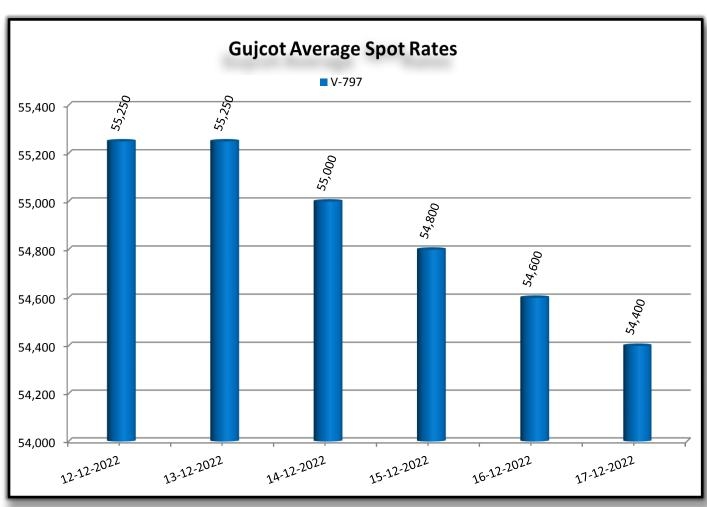
Rate Of Last Week						
Date 29 3.8 V-797		MCX Spot Rate	USD-INR Exchange			
12-12-2022	66,750	55,250	32,130	82.53		
13-12-2022	66,450	55,250	31,950	82.80		
14-12-2022	66,550	55,000	31,920	82.46		
15-12-2022	66,050	54,800	31,760	82.76		
16-12-2022	65,150	54,600	31,350	82.87		
17-12-2022	64,450	54,400	31,350	82.87		



WEEKLY REPORT

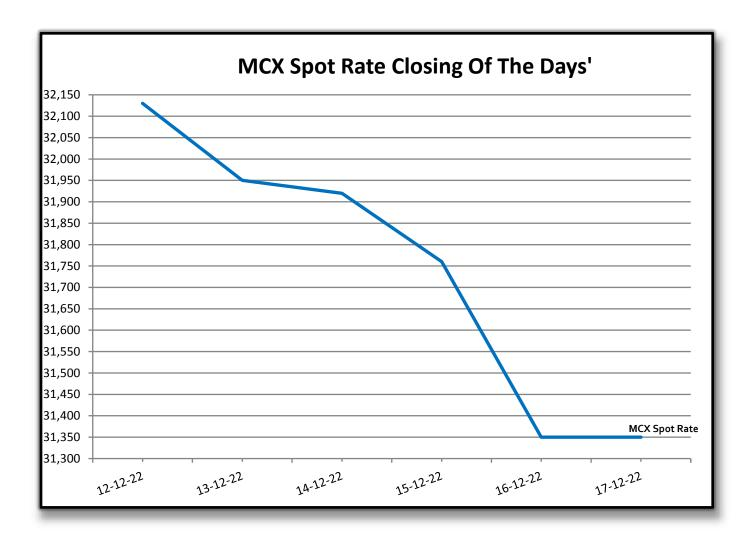
17-Dec-2022

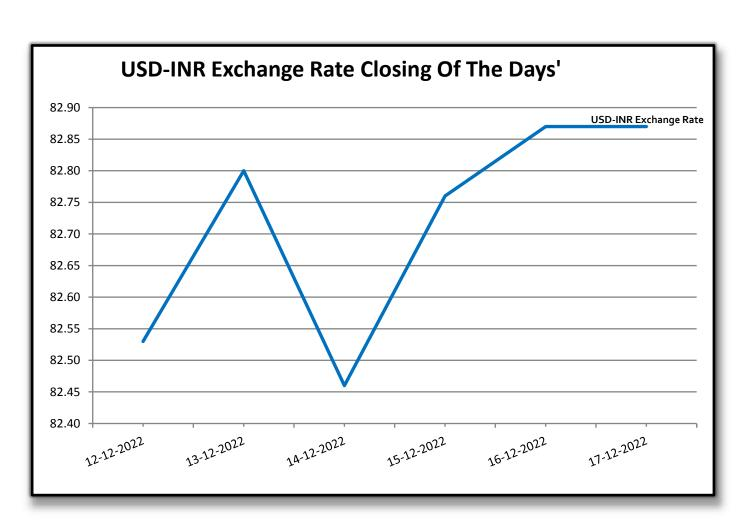






### WEEKLY REPORT 17-Dec-2022

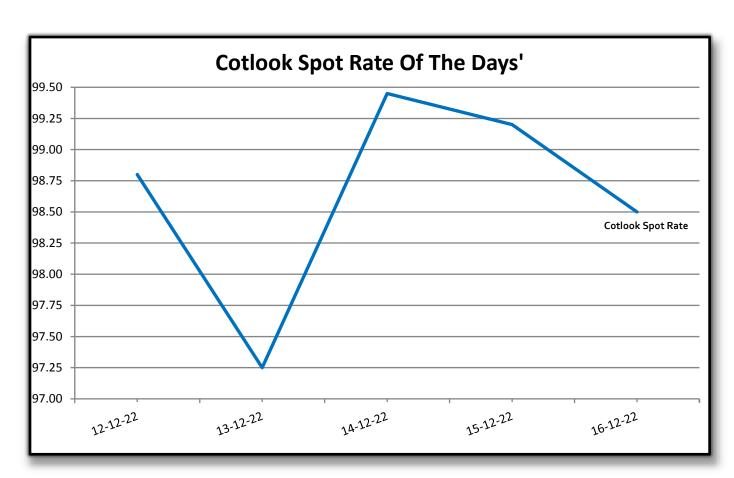


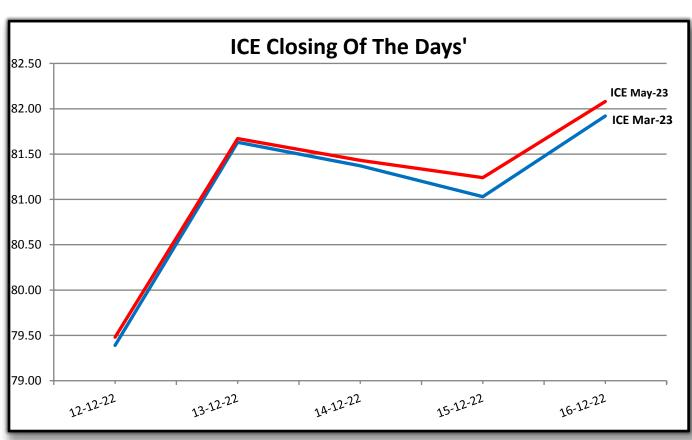




WEEKLY REPORT 17-Dec-2022

Foreign Indices					
Date	Cotlook	10	CE		
	Spot Rate	Mar-22	May-23		
12-12-2022	98.80	79.39	79.48		
13-12-2022	97.25	81.63	81.67		
14-12-2022	99.45	81.37	81.43		
15-12-2022	99.20	81.03	81.24		
16-12-2022	98.50	81.92	82.08		

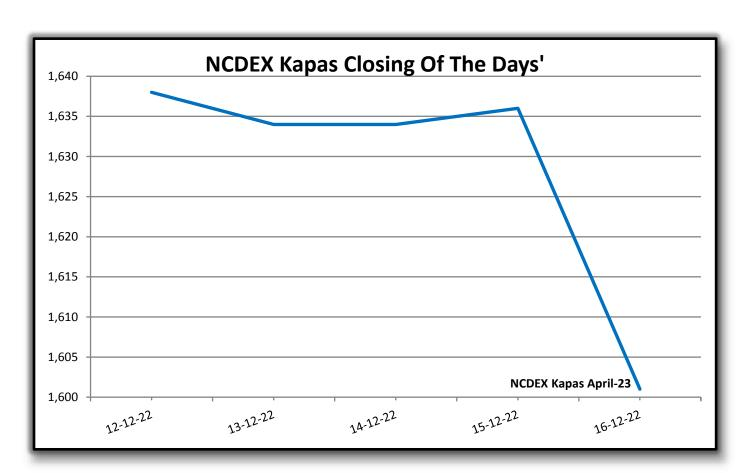


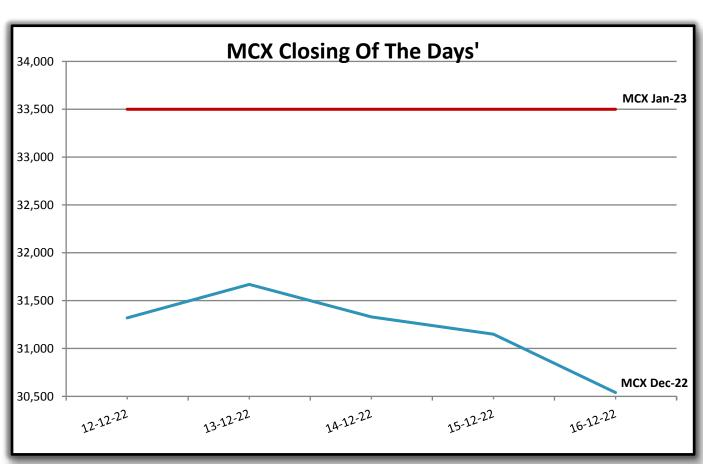




KLY REPORT 17-Dec-2023
------------------------

Indian Indices					
Date	NCDEX Kapas	СХ			
	April	Dec-22	Jan-23		
12-12-2022	1,638.00	31,320	33,500		
13-12-2022	1,634.00	31,670	33,500		
14-12-2022	1,634.00	31,330	33,500		
15-12-2022	1,636.00	31,150	33,500		
16-12-2022	1,601.00	30,540	33,500		

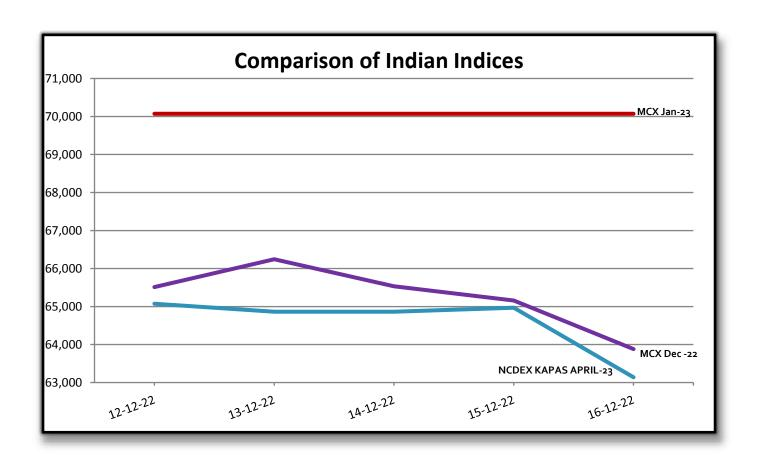






Indian Indices in Candy Rate					
D. (.)	NCDEX Kapas	М	cx		
Date	April	Dec-22	Jan-23		
12-12-2022	65,073	65,512	70,072		
13-12-2022	64,864	66,244	70,072		
14-12-2022	64,864	65,533	70,072		
15-12-2022	64,969	65,156	70,072		
16-12-2022	63,139	63,881	70,072		

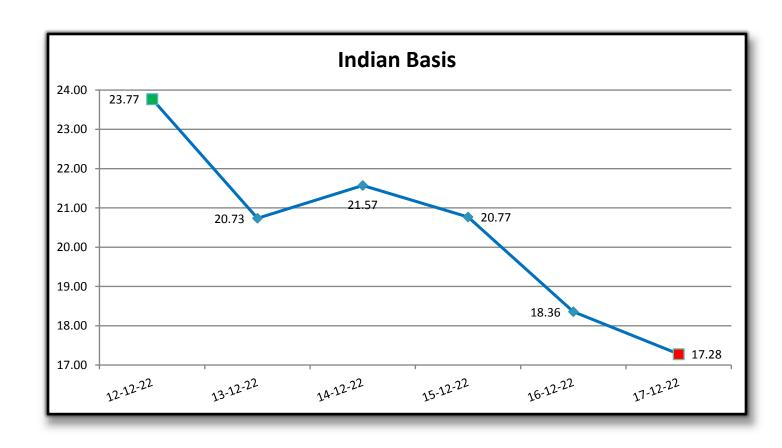
Remark :- For NCDEX Kapas we have taken seed rate 675/20 Kg to convert in Candy.





### WEEKLY REPORT 17-Dec-2022

Indian Basis							
DATE	29 MM	USD-INR	CENTS/LB	ICE MAR	BASIS		
12-12-2022	66,750	82.53	103.16	79.39	23.77		
13-12-2022	66,450	82.80	102.36	81.63	20.73		
14-12-2022	66,550	82.46	102.94	81.37	21.57		
15-12-2022	66,050	82.76	101.80	81.03	20.77		
16-12-2022	65,150	82.87	100.28	81.92	18.36		
17-12-2022	64,450	82.87	99.20	81.92	17.28		





### WEEKLY REPORT

17-Dec-2022

#### **IN THE WEEK AHEAD**

- Friday at 2:30 p.m. Central Commitments of Traders
- Thursday at 7:30 a.m. Central Export Sales Report
- Thursday at 2:30 p.m. Central Cotton On-Call

One stop solution for all cotton related reports and information.

Visit <a href="https://www.qujcot.com">https://www.qujcot.com</a>. It's updated every day in real time.

#### You can view

- Gujarat Daily Spot Rate at 5:30 pm and Historical Data
- Gujarat Latest Pressing Report and Historical Data
- Daily Weather Report
- Cotton Advisory Board Balance sheet and Area, Production, Yield reports from cotton season 1991-1992 to 2017-2018 estimate available from Menu->Reports
- All Historical Gujcot Weekly Reports Menu->Reports
- All India Cotton Sowing data
- Gujarat Cotton Sowing District wise Report
- US Export Sales Report
- US Crop Progress Report
- China Cotton Auction Update
- International Cotton Indices and Spot Rates.
- USDA WASDE Report
- ICE Cotton On Call Report
- And All other National & International reports and upcoming events

#### **Report Sponsors:**

Click on Sponsor's Logo to visit Sponsor's Website



### SHYAM GROUP OF COMPANIES





#### Report prepared by

Kalpesh Patel

Manager

**Gujcot Trade Association**